lin n

1

• al 100



the perfect gym or office.




KEY FEATURES

Semi-Detached Freehold Approx. 1,827 sq.ft 4 Bedrooms 2 Bathrooms Guest WC South-West Facing Off Street Parking Additional Outhouse


DESCRIPTION

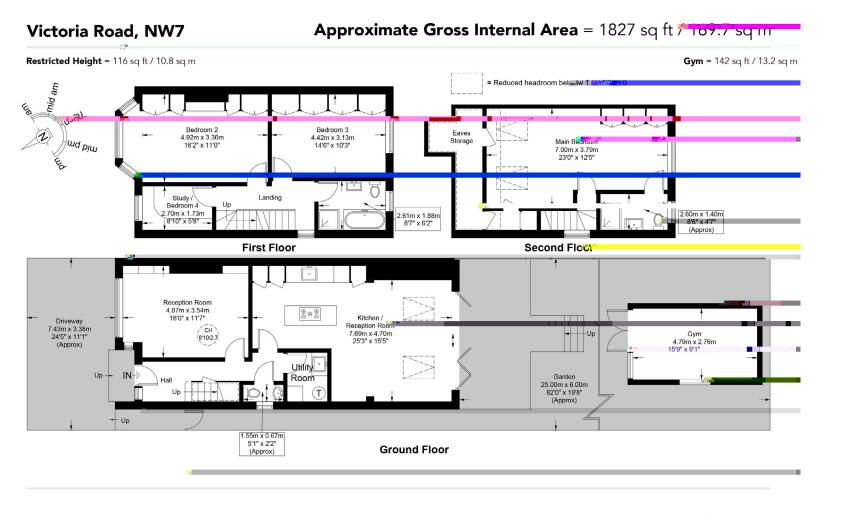
This beautiful semi-detached family home offers an











PRIME PERSPECTIVES

This plan is for layout guidance only and is not drawn to scale unless stated. All dimensions, including windows, doors, and the Total Gross Internal Area (GIA), are approximately please consult a qualified architect or surveyor before making any decisions based on this area.





